

RGPS-92222GCP-NP Series

Industrial 26-port managed Gigabit PoE Ethernet switch with 22x10/100/1000Base-T(X)

P.S.E., 2xGigabit combo P.S.E. and 2x100/1000Base-X, SFP socket

Fea

Features

- Support O-Ring (recovery time < 30ms over 250 units of connection) and MSTP(RSTP/STP compatible) for Ethernet Redundancy
- > Open-Ring support the other vendor's ring technology in open architecture
- O-Chain allow multiple redundant network rings
- Support standard IEC 62439-2 MRP (Media Redundancy Protocol) function
- 24 port P.S.E. fully compliant with IEEE802.3at standard, provide up to 30 Watts per port
- Support PoE on/off scheduled configuration
- Support PoE alive check and auto reboot fuction
- Support IPV6 new internet protocol version
- Support Modbus TCP protocol
- Support IEEE 802.3az Energy-Efficient Ethernet technology
- Provided HTTPS/SSH protocol to enhance network security
- Support SMTP client and NTP server protocol
- Support IP-based bandwidth management
- Support application-based QoS management
- Support Device Binding security function
- Support DOS/DDOS auto prevention
- IGMP v2/v3 (IGMP snooping support) for filtering multicast traffic
- > Support SNMP v1/v2c/v3 & RMON & 802.1Q VLAN Network Management
- Support ACL, TACACS+ and 802.1x User Authentication for security
- Support 9.6K Bytes Jumbo Frame
- Support full/half-duplex transmission
- SFP socket support DDM function
- Multiple notification for warning of unexpected event
- Support DBU-01 backup unit device to quickly backup/restore configuration
- Web-based ,Telnet, Console (CLI), and Windows utility (Open-Vision) configuration
- Support LLDP Protocol
- > 19 inches rack mountable design













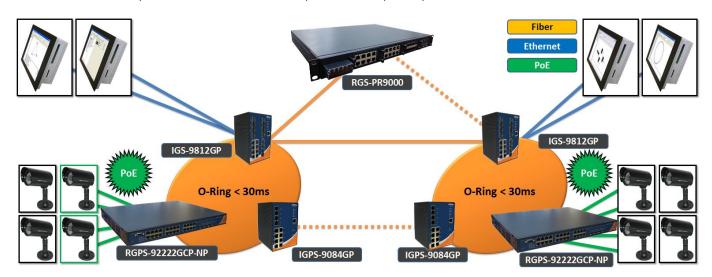


Introduction

RGPS-92222GCP-NP series are Gigabit managed redundant ring PoE Ethernet switch with 22x10/100/1000Base-T(X) IEEE802.3at P.S.E. ports and 2xGigabit combo IEEE802.3at P.S.E. ports and 2x100/1000Base-X SFP ports. These switches support Ethernet Redundancy protocol, **O-Ring** (recovery time < 30ms over 250 units of connection) and MSTP (RSTP/STP compatible) can protect your mission-critical applications from network interruptions or temporary malfunctions with its fast recovery technology. RGPS-92222GCP-NP series also support Power over Ethernet, a system to transmit electrical power up to **30 watts**, along with data, to remote devices over standard twisted-pair cable in an Ethernet network. Each RGPS-92222GCP-NP switch has (22+2) x10/100/1000Base-T(X) P.S.E. (Power Sourcing Equipment) ports. P.S.E. is a

device (switch or hub for instance) that will provide power in a PoE connection. RGPS-92222GCP-NP series can also be managed centralized and convenient by Open-Vision, Except the Web-based interface, Telnet and console (CLI) configuration. Therefore, the switch is one of the most reliable choice for highly-managed and Fiber PoE Ethernet application.

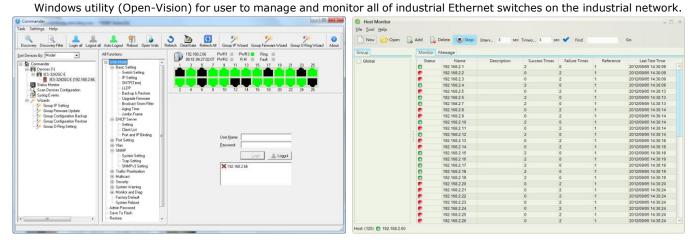
- O-Ring: O-Ring is ORing's proprietary redundant ring technology, with recovery time of less 30 milliseconds and up to 250 nodes. The O-Ring redundant ring technology can protect mission-critical application from network interruptions or temporary malfunction with its fast recover technology.
- Open-Ring: Open-Ring is an enhanced redundant technology that makes ORing's switches compatible with other vendor's proprietary redundant ring technologies. It enables ORing's switches to form a single ring with other vendor's switch. In cases where the ring is setup using proprietary technology, ORing offers a compatibility service where ORing can make its switches compatible with your particular network requirements.
- O-Chain: O-Chain is the revolutionary network redundancy technology that provides the add-on network redundancy topology for any backbone network, O-Chain allows multiple redundant network rings of different redundancy protocols to join and function together as a larger and more robust compound network topology. O-Chain providing ease-of-use while maximizing fault-recovery swiftness, flexibility, compatibility, and cost-effectiveness in one set of network redundancy topology.
- MRP: Media Redundancy Protocol (MRP) is a data network protocol standardized by the IEC 62439-2. It allows
 rings of Ethernet switches to overcome any single failure with recovery time much faster than achievable with
 Spanning Tree Protocol.
- **IP-based Bandwidth Management :** The switch provide advanced IP-based bandwidth management which can limit the maximum bandwidth for each IP device. User can configure IP camera and NVR with more bandwidth and limit other device bandwidth.
- <u>Application-Based QoS</u>: The switch also support application-based QoS. Application-based QoS can set highest priority for data stream according to TCP/UDP port number.
- <u>Device Binding Function</u>: ORing special Device Binding function can only permit allowed IP address with MAC address
 to access the network. Hacker cannot access the IP surveillance network without permission. It can avoid hacker
 from stealing video privacy data and attacking IP camera, NVR and controllers.
- Advanced DOS/DDOS Auto Prevention: The switch also provided advanced DOS/DDOS auto prevention. If there is any IP flow become big in short time, the switch will lock the source IP address for certain time to prevent the attack. It's hardware based prevention so it can prevent DOS/DDOS attack immediately and completely.
- Modbus TCP: This is a Modbus variant used for communications over TCP/IP networks.
- IEEE 802.3az Energy-Efficient Ethernet: This is a set of enhancements to the twisted-pair and backplane Ethernet family of networking standards that will allow for less power consumption during periods of low data activity. The intention was to reduce power consumption by 50% or more.



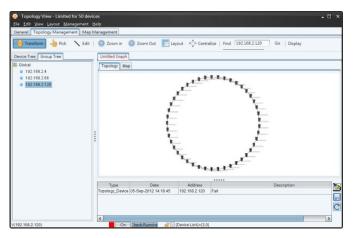
Network connection

Open-Vision

ORing's switches are intelligent switches. Different from other traditional redundant switches, ORing provides a set of



Commander Host Monitor



Topology View

PoE Pin Definition

• 10/100Base-T(X) P.S.E. RJ-45 port

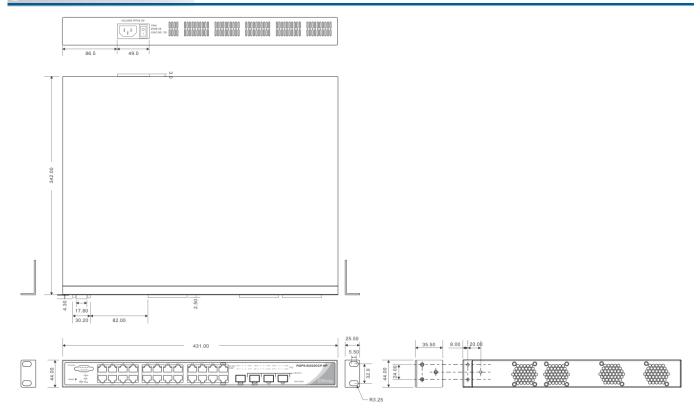
RJ-45 Pin Definition		
Pin No.	Description	
#1	TD+ with PoE Power input +	
#2	TD- with PoE Power input +	
#3	RD+ with PoE Power input -	
#6	RD- with PoE Power input -	

1000Base-T P.S.E. RJ-45 port

RJ-45 Pin Definition		
Pin No.	Description	
#1	BI_DA+ with PoE Power input +	

#2	BI_DA- with PoE Power input +
#3	BI_DB+ with PoE Power input -
#4	BI_DC+
#5	BI_DC-
#6	BI_DB- with PoE Power input -
#7	BI_DD+
#8	BI_DD-

Dimension




Specifications

ORing Switch Model	RGPS-92222GCP-NP-LP	RGPS-92222GCP-NP-P	RGPS-92222GCP-NP
Physical Ports			
10/100/1000Base-T(X) with P.S.E. Ports in RJ45 Auto MDI/MDIX		22	
Gigabit Combo port with 10/100/1000Base-T(X) P.S.E. and 100/1000Base-X SFP ports		2	
100/1000Base-X with SFP port		2	
Technology			
Ethernet Standards	IEEE 802.3 for 10Base-T IEEE 802.3u for 100Base-TX and 10 IEEE 802.3ab for 1000Base-T	00Base-FX	

	IEEE 802.z for 1000Base-X
	IEEE 802.3x for Flow control
	IEEE 802.3ad for LACP (Link Aggregation Control Protocol)
	IEEE 802.1p for COS (Class of Service)
	IEEE 802.1Q for VLAN Tagging
	IEEE 802.1w for RSTP (Rapid Spanning Tree Protocol)
	IEEE 802.1s for MSTP (Multiple Spanning Tree Protocol)
	IEEE 802.1x for Authentication
	IEEE 802.1AB for LLDP (Link Layer Discovery Protocol)
	IEEE 802.3at PoE specification (up to 30 Watts per port for P.S.E.)
	RGPS-92222GCP-NP-LP: Total power budget is 320Watts with maximum
	RGPS-92222GCP-NP-P: Total power budget is 720Watts with maximum
	RGPS-92222GCP-NP: Total power budget is 720Watts and based-on external power supply
	spec
MAC Table	8k
Priority Queues	8
Processing	Store-and-Forward
-	Switching latency: 7 us
	Switching bandwidth: 52Gbps
	Max. Number of Available VLANs: 4095
Switch Properties	
	VLAN ID Range: VID 1 to 4094
	IGMP multicast groups: 256 for each VLAN
	Port rate limiting: User Define
Jumbo frame	Up to 9.6K Bytes
	Device Binding security feature
	Enable/disable ports, MAC based port security
	Port based network access control (802.1x)
	Single 802.1x and Multiple 802.1x
	MAC-based authentication
	QoS assignment
	Guest VLAN
	MAC address limit
Security Features	TACACS+
	VLAN (802.1Q) to segregate and secure network traffic
	Radius centralized password management
	SNMPv3 encrypted authentication and access security
	Https / SSH enhance network security
	Web and CLI authentication and authorization
	Authorization (15 levels)
	IP source guard
	IEEE 802.1D Bridge, auto MAC address learning/aging and MAC address (static)
	Multiple Registration Protocol (MRP)
	MSTP (RSTP/STP compatible)
	Redundant Ring (O-Ring) with recovery time less than 30ms over 250 units
	TOS/Diffserv supported
	Quality of Service (802.1p) for real-time traffic
	VLAN (802.1Q) with VLAN tagging
	IGMP v2/v3 Snooping
Coffware Ft	IP-based bandwidth management
Software Features	Application-based QoS management
	DOS/DDOS auto prevention
	Port configuration, status, statistics, monitoring, security
	DHCP Server/Client
	DHCP Relay
	Modbus TCP
	DNS client proxy
	SMTP Client
	NTP server
	O-Ring
Nationals Parking days	
	Open-Ring O Chair
Network Redundancy	O-Chain
	MRP
	MSTP (RSTP/STP compatible)
RS-232 Serial Console Port	RS-232 in DB-9 connector with console cable. 115200bps, 8, N, 1
LED indicators	
Power Indicator (PWR)	Green : Power indicator
Ring Master Indicator (R.M.)	Green : Indicates that the system is operating in O-Ring Master mode
	1

O-Ring Indicator (Ring) Green : Indicates that the Ring is broken.				
Fault Indicator (Fault)	O-Ring Indicator (Ring)	· · · · · · · · · · · · · · · · · · ·		
10/10/1000Base-T(X) R34S Port Indicator Creen : 1000Mbps Link/Act Indicator Creen : 1000Mbps Link/Act Amber : 1000Mbps Link/Act	Foult Indicator (F. 11)			
101/100/1008ase-(X) R345 Port Green : 1000Mbps Link/Act Amber : 101/100Mbps Link/Act Amber : 101/100Mbps Link/Act	Fault Indicator (Fault)	·		
Indicator Amber : 10/100Mbps Link/Act	10/100/1000Base-T(X) RJ45 Port		ndicator ~	
100/1000Base-X SFP Port Indicator	Indicator			
PoE Indicator Green : PoE enabled LED x 24				
Power 100~240VAC with power socket 50 ~ 57VDC with terminal block Power Input 450 Watts power supply included (320W power budget) 1000 Watts power supply included (720W power budget) Power supply not include Power consumption (Typ.) 37 Watts (P.D. not included) 37 Watts (P.D. not included) 17 Watts (P.D. not included) Overload current protection Present **** *****	100/1000Base-X SFP Port Indicator	Green for port Link/Act.		
Power Input	PoE Indicator	Green: PoE enabled LED x 24		
Power supply	Power			
Power supply	Power Input	100~240VAC with power socket		50 ~ 57VDC with terminal block
Power supply		450 Watts power supply included	1000 Watts power supply included	
Overload current protection Present	Power supply			Power supply not include
Not Present	Power consumption (Typ.)	37 Watts (P.D. not included)	37 Watts (P.D. not included)	17 Watts (P.D. not included)
## Physical Characteristic Enclosure	Overload current protection	Present		
Dimension (W x D x H)	Reverse Polarity Protection	Not Present		
Dimension (W x D x H)	Physical Characteristic			
Weight (g) 5000 g 5730 g 3982 g Environmental Storage Temperature -40 to 85°C (-40 to 140°F) Operating Temperature -40 to 60°C (-40 to 140°F) Operating Humidity 5% to 95% Non-condensing Regulatory approvals EMI FCC Part 15, CISPR (EN55022) class A EMS EN61000-4-2 (ESD) EN61000-4-3 (RS), EN61000-4-4 (EFT), EN61000-4-6 (CS), EN61000-4-8, EN61000-4-8, EN61000-4-11 Shock IEC60068-2-27 Free Fall IEC60068-2-32 Vibration IEC60068-2-6 Safety EN60950-1	Enclosure	19 inches rack mountable		
Environmental Storage Temperature	Dimension (W x D x H)	431 (W) x 342 (D) x 44 (H) mm (16.97 x 13.47 x 1.73 inch)		
Storage Temperature	Weight (g)	5000 g	5730 g	3982 g
Operating Temperature -40 to 60°C (-40 to 140°F) Operating Humidity 5% to 95% Non-condensing Regulatory approvals EMI FCC Part 15, CISPR (EN55022) class A EN61000-4-2 (ESD) EN61000-4-3 (RS), EN61000-4-4 (EFT), EN61000-4-5 (Surge), EN61000-4-6 (CS), EN61000-4-8, EN61000-4-11 Shock IEC60068-2-27 Free Fall IEC60068-2-32 Vibration IEC60068-2-6 Safety EN60950-1	Environmental			
Operating Humidity 5% to 95% Non-condensing Regulatory approvals EMI FCC Part 15, CISPR (EN55022) class A EN61000-4-2 (ESD) EN61000-4-2 (ESD) EN61000-4-3 (RS), EN61000-4-4 (EFT), EMS EN61000-4-5 (Surge), EN61000-4-5 (Surge), EN61000-4-8, EN61000-4-8, EN61000-4-11 Shock IEC60068-2-27 Free Fall IEC60068-2-32 Vibration IEC60068-2-6 Safety EN60950-1	Storage Temperature	-40 to 85°C (-40 to 185°F)		
Regulatory approvals EMI FCC Part 15, CISPR (EN55022) class A EN61000-4-2 (ESD) EN61000-4-3 (RS), EN61000-4-4 (EFT), EN61000-4-5 (Surge), EMS EN61000-4-5 (Surge), EN61000-4-6 (CS), EN61000-4-6 (CS), EN61000-4-11 Shock Free Fall IEC60068-2-27 Free Fall IEC60068-2-32 Vibration IEC60068-2-6 Safety EN60950-1	Operating Temperature	-40 to 60°C (-40 to 140°F)		
EMI FCC Part 15, CISPR (EN55022) class A EN61000-4-2 (ESD) EN61000-4-3 (RS), EMS EN61000-4-4 (EFT), EN61000-4-5 (Surge), EN61000-4-6 (CS), EN61000-4-8, EN61000-4-11 Shock IEC60068-2-27 Free Fall IEC60068-2-32 Vibration IEC60068-2-6 Safety EN60950-1	Operating Humidity	5% to 95% Non-condensing		
EN61000-4-2 (ESD) EN61000-4-3 (RS), EN61000-4-4 (EFT), EN61000-4-5 (Surge), EN61000-4-6 (CS), EN61000-4-8, EN61000-4-11 Shock IEC60068-2-27 Free Fall IEC60068-2-32 Vibration IEC60068-2-6 Safety EN60950-1	Regulatory approvals			
EMS EN61000-4-3 (RS),	EMI	FCC Part 15, CISPR (EN55022) class	S A	
EMS		EN61000-4-2 (ESD)		
EMS EN61000-4-5 (Surge), EN61000-4-6 (CS), EN61000-4-8, EN61000-4-11 Shock IEC60068-2-27 Free Fall IEC60068-2-32 Vibration IEC60068-2-6 Safety EN60950-1		EN61000-4-3 (RS),		
EN61000-4-6 (CS), EN61000-4-8, EN61000-4-11 Shock IEC60068-2-27 Free Fall IEC60068-2-32 Vibration IEC60068-2-6 Safety EN60950-1		EN61000-4-4 (EFT),		
EN61000-4-8,	EMS	EN61000-4-5 (Surge),		
EN61000-4-11 Shock IEC60068-2-27 Free Fall IEC60068-2-32 Vibration IEC60068-2-6 Safety EN60950-1		EN61000-4-6 (CS),		
Shock IEC60068-2-27 Free Fall IEC60068-2-32 Vibration IEC60068-2-6 Safety EN60950-1		· ·		
Free Fall IEC60068-2-32 Vibration IEC60068-2-6 Safety EN60950-1				
Vibration IEC60068-2-6 Safety EN60950-1	Shock	IEC60068-2-27		
Safety EN60950-1	Free Fall	IEC60068-2-32		
·	Vibration	IEC60068-2-6		
Warranty 5 years	Safety	EN60950-1		
	Warranty	5 years		

Ordering Information



	Model Name	Description
		Industrial 26-port managed Gigabit PoE Ethernet switch with
	RGPS-92222GCP-NP-LP_US	22x10/100/1000Base-T(X) P.S.E., 2xGigabit combo P.S.E. ports and
		2x100/1000Base-X, SFP socket, low watts power supply included, US power cord
		Industrial 26-port managed Gigabit PoE Ethernet switch with
	RGPS-92222GCP-NP-LP_EU	22x10/100/1000Base-T(X) P.S.E., 2xGigabit combo P.S.E. ports and
		2x100/1000Base-X, SFP socket, low watts power supply included, EU power cord
		Industrial 26-port managed Gigabit PoE Ethernet switch with
	RGPS-92222GCP-NP-LP_UK	22x10/100/1000Base-T(X) P.S.E., 2xGigabit combo P.S.E. ports and
		2x100/1000Base-X, SFP socket, low watts power supply included, UK power cord
		Industrial 26-port managed Gigabit PoE Ethernet switch with
	RGPS-92222GCP-NP-LP_JP	22x10/100/1000Base-T(X) P.S.E., 2xGigabit combo P.S.E. ports and
		2x100/1000Base-X, SFP socket, low watts power supply included, JP power cord
Available		Industrial 26-port managed Gigabit PoE Ethernet switch with
Model	RGPS-92222GCP-NP-P_US	22x10/100/1000Base-T(X) P.S.E., 2xGigabit combo P.S.E. ports and
		2x100/1000Base-X, SFP socket, power supply included, US power cord
		Industrial 26-port managed Gigabit PoE Ethernet switch with
	RGPS-92222GCP-NP-P_EU	22x10/100/1000Base-T(X) P.S.E., 2xGigabit combo P.S.E. ports and
		2x100/1000Base-X, SFP socket, power supply included, EU power cord
		Industrial 26-port managed Gigabit PoE Ethernet switch with
	RGPS-92222GCP-NP-P_UK	22x10/100/1000Base-T(X) P.S.E., 2xGigabit combo P.S.E. ports and
		2x100/1000Base-X, SFP socket, power supply included, UK power cord
		Industrial 26-port managed Gigabit PoE Ethernet switch with
	RGPS-92222GCP-NP-P_JP	22x10/100/1000Base-T(X) P.S.E., 2xGigabit combo P.S.E. ports and
		2x100/1000Base-X, SFP socket, power supply included, JP power cord
		Industrial 26-port managed Gigabit PoE Ethernet switch with
	RGPS-92222GCP-NP	22x10/100/1000Base-T(X) P.S.E., 2xGigabit combo P.S.E. ports and
		2x100/1000Base-X, SFP socket

Packing List

- RGPS-92222GCP-NP/LP/P x 1
- ORing Tool CD x 1
- Quick Installation Guide x 1
- Rack-mount Kit x 1
- Power Cable x 1

Optional Accessories

- Open-Vision M500 : Powerful Network Management Windows Utility Suit, 500 IP devices
- SFP100M series : 100Mbps SFP optical transceiver
- SFP 1G series : 1Gbps SFP optical transceiver
- DBU-01 : backup unit device